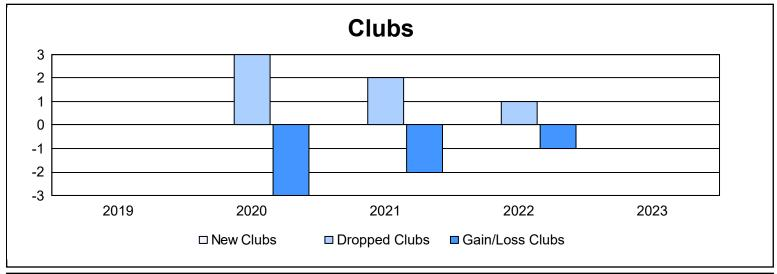
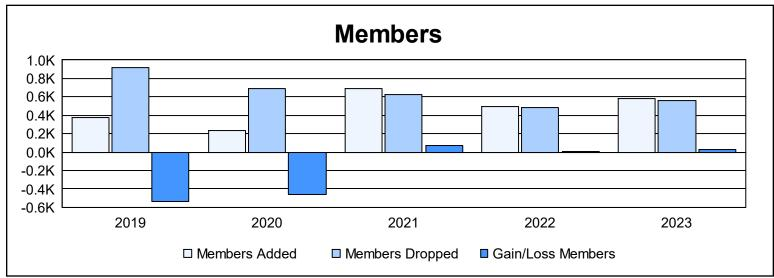
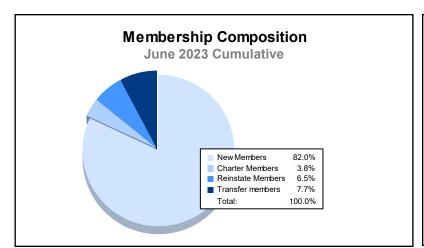
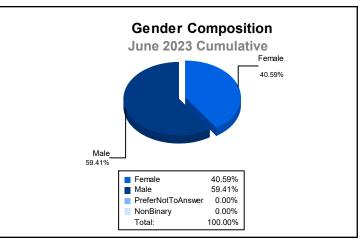
District 380 As of June 2023 Cumulative

Year	New Clubs	Dropped Clubs	Gain/ Loss Clubs	New Members	Charter Members	Reinstate Members	Transfer Members	Total Member Added	Total Members Dropped	Gain/ Loss Members
2018-2019	0	0	0	192	70	63	52	377	919	-542
2019-2020	0	3	-3	0	106	65	63	234	694	-460
2020-2021	0	2	-2	467	58	29	135	689	621	68
2021-2022	0	1	-1	369	59	45	17	490	483	7
2022-2023	0	0	0	478	22	38	45	583	559	24
Average	0	1	-1	301	63	48	62	475	655	-181









MBR0065 Page 2 of 2 5/10/2024 0:27:25PM